Census 2010 Demographic Profile

Fort Dodge



Overview

This demographic profile describes characteristics of the local and state population based on results from the 2010 Census.

The decennial census is an official enumeration, or count, of all residents on April 1st of the census year. The results of the census provide us with information about basic demographic characteristics of the population, including age, race, ethnicity, household composition, housing occupancy, and housing tenure.

Statewide Demographic Trends

Iowa's official population count on April 1, 2010, was 3,046,355 residents. The state's total population grew by 4.1 percent between 2000 and 2010, although the growth was unevenly distributed across the state. Two-thirds of Iowa's 99 counties and 600 of its 947 incorporated cities experienced population losses for the decade.

Iowa's population reflects a slightly older age distribution compared to a decade ago. The state's median age has increased to 38.1 years compared to 36.6 years in 2000. Elderly residents, ages 65 years and older, now account for nearly 15 percent of the total population. Children under the age of 18 years represent about 24 percent of the population.

The racial and ethnic composition of Iowa's population reflects growing minority group shares. Residents who report any race other than white alone now comprise nearly 9 percent of Iowa's population. Hispanic/ Latino residents, who may be of any race, are now 5 percent of the total population.

The average size of an Iowa household in 2010 was 2.4 persons, only slightly smaller than the average in 2000.

The total number of housing units in Iowa grew by 8.4 percent from 2000 to 2010.

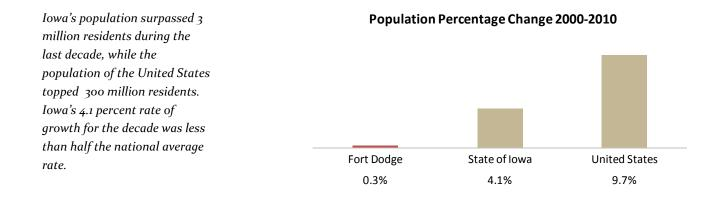
CONTENTS:

Overview and Statewide Trends	1
Population Change 2000-2010	2
Historical Population 1900-2010	2
Racial Composition	3
Hispanic/Latino Origin	3
5-Year Age Groups	4
Median Age	5
Selected Age Groups	5
Households and Families	6
Changes in Households	7
Average Household Size	7
Total Housing Units	8
Housing Occupancy and Tenure	8
Vacancy and Ownership Rates	8
Other Census Data Sources	9

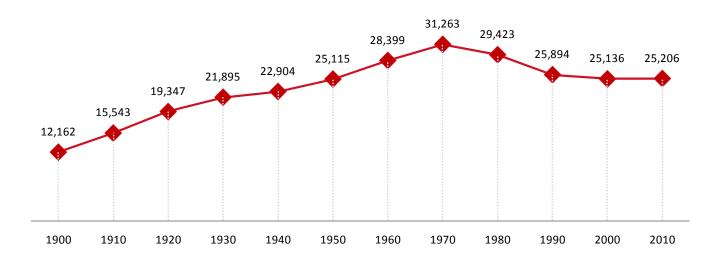
IOWA STATE UNIVERSITY Department of Economics

Total Population in 2010 and 2000

Fort Dodge:	2010	2000	Change	Residents of
Total population	25,206	25,136	70	correctional
In households	22,697	23,971	(1,274)	facilities, nursing
In group quarters	2,509	1,165	1,344	homes, dormitories,
Institutionalized	1,651	815	836	and other types of
Noninstitutionalized	858	350	508	group quarters are
State of Iowa	3,046,355	2,926,324	120,031	counted among the total population.
United States	308,745,538	281,421,906	27,323,632	



Local Population Trend 1900-2010




Page 2

Census 2010 Demographic Profile

Population by Hispanic/Latino Origin and Race

		Fort Dodge	State of Iowa	United States
2010 Population:	Number	Percentage	Percentage	Percentage
Hispanic/Latino, any race	1,270	5.0%	5.0%	16.3%
White alone	787	3.1%	2.6%	8.7%
Black alone	23	0.1%	0.1%	0.4%
American Indian/Alaska Native alone	18	0.1%	0.1%	0.2%
Asian alone	5	0.0%	0.0%	0.1%
Native Hawaiian/Pacific Islander alone	2	0.0%	0.0%	0.0%
Other race alone	330	1.3%	1.8%	6.0%
Two or more races	105	0.4%	0.4%	1.09
Not Hispanic/Latino	23,936	95.0%	95.0%	83.7%
White alone	21,835	86.6%	88.7%	63.7%
Black alone	1,353	5.4%	2.9%	12.29
American Indian/Alaska Native alone	71	0.3%	0.3%	0.7%
Asian alone	207	0.8%	1.7%	4.7%
Native Hawaiian/Pacific Islander alone	3	0.0%	0.1%	0.29
Other race alone	19	0.1%	0.1%	0.29
Two or more races	448	1.8%	1.4%	1.9%
Total Population:	25,206	100.0%	100.0%	100.0%

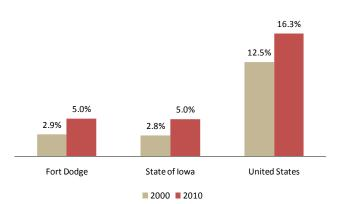
Local Composition by Race 2010



Change in Racial Composition 2000-2010

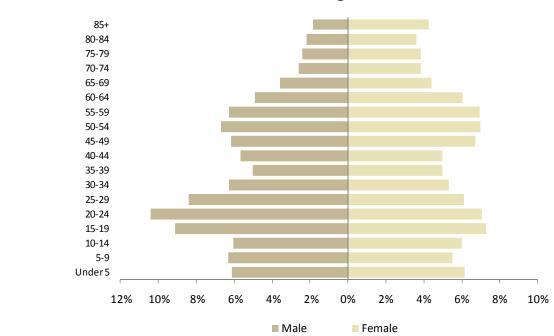
Fort Dodge:	2010	2000
White Alone	89.7%	92.5%
Other Race Alone or in Combination	10.3%	7.5%
Black Alone	5.5%	3.8%
American Indian/Alaska Native alone	0.4%	0.2%
Asian Alone	0.8%	0.9%
Native Hawaiian/Pacific Islander alone	0.0%	0.0%
Some Other Race Alone	1.4%	1.3%
Two or More Races	2.2%	1.4%

Change in Hispanic/Latino Percentage 2000-2010



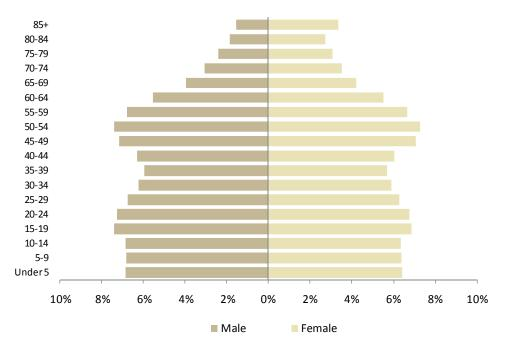
The U.S. Census Bureau defines Hispanic or Latino origin as an ethnicity, not as a race. A person of Hispanic or Latino origin may be of any race, including white.

Distribution of the Population by 5-Year Age Group: 2010



Fort Dodge

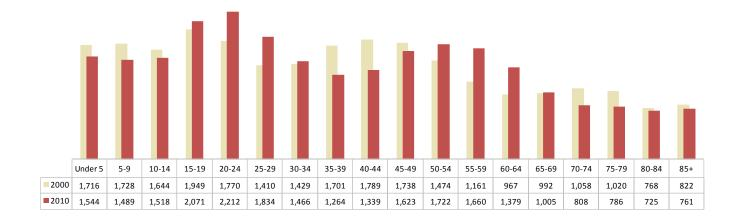
These population pyramids illustrate the percentage distribution of the population by 5-year age group and gender.



State of Iowa

Note: The horizontal scale for this state chart may differ from that used for the local population distribution shown above.

Total Population by 5-Year Age Group: 2010 and 2000



Median Age of the Population by Sex

In 2010, the median age of the population in the United States was 37.2 years for all persons, 35.8 for males, and 38.5 for females.

	Fo	rt Dodge	State	of Iowa
Median Age in Years:	2010	2000	2010	2000
Total population	36.8	38.0	38.1	36.6
Male population	32.7	35.3	36.6	35.2
Female population	41.5	40.1	39.5	38.0

Median age describes the midpoint of the population distribution. Half of the population is younger than the median age and half of the population is older.

Percentage of the Population in Selected Age Groups

Most members of the so- called "Baby Boom" generation were between 45	16.2% 25.3%	14.9% 26.7%	13.0% 26.4%	Seniors (65+)
and 64 years of age when the 2010 Census was conducted.	36.7%	34.6%	36.5%	 "Boomers" (45- Young Adults (1 Children (under
	21.8%	23.9%	24.0%	
	Fort Dodge	lowa	U.S.	

Households and Families by Type

		Fort Dodge	State of Iowa
2010 Households:	Number	Percentage	Percentage
Total households	10,275	100.0%	100.0%
Family households	5,850	56.9%	64.7%
Husband and wife families	4,063	39.5%	51.2%
With own children under 18 years	1,425	13.9%	20.0%
Male householder with no wife present	452	4.4%	4.2%
With own children under 18 years	277	2.7%	2.5%
Female householder with no husband present	1,335	13.0%	9.3%
With own children under 18 years	886	8.6%	5.9%
Nonfamily households	4,425	43.1%	35.3%
Householder living alone	3,786	36.8%	28.4%
Male householder living alone	1,597	15.5%	12.8%
65 years or older	361	3.5%	2.9%
Female householder living alone	2,189	21.3%	15.7%
65 years or older	1,120	10.9%	8.1%
Other nonfamily households	639	6.2%	6.9%

Relationship of the Population Living in Households

		Fort Dodge	State of Iowa
2010 Population:	Number	Percentage	Percentage
Total population in households	22,697	100.0%	100.0%
Householder	10,275	45.3%	41.4%
Spouse	4,063	17.9%	21.2%
Child	6,197	27.3%	28.1%
Own child under 18 years	4,927	21.7%	22.7%
Other relative	783	3.4%	3.4%
Other relative under 18 years	383	1.7%	1.4%
Other relative 65 years or older	71	0.3%	0.4%
Nonrelative	1,379	6.1%	5.9%
Nonrelative under 18 years	141	0.6%	0.5%
Nonrelative 65 years or older	45	0.2%	0.2%
Unmarried partner	741	3.3%	2.8%

Changes in Household Composition: 2010 and 2000

	Fort Dodge		State	of Iowa
	2010	2000	2010	2000
Number of households	10,275	10,470	1,221,576	1,149,276
Percentage of households:				
Family households	56.9%	60.9%	64.7%	67.0%
Married couple families with own children under 18	13.9%	19.1%	20.0%	23.9%
Single parent families with own children under 18	11.3%	9.9%	8.4%	7.5%
Male householder, no wife present	2.7%	2.2%	2.5%	1.9%
Female householder, no husband present	8.6%	7.7%	5.9%	5.6%
Householder living alone	36.8%	33.8%	28.4%	27.2%
Households with an individual under age 18	27.5%	30.9%	30.6%	33.3%
Households with an individual age 65 or older	28.0%	28.4%	25.5%	25.4%

Note: The number of family households is equal to the number of families in census tabulations. The U.S. Census Bureau defines a family as a group of two or more people who reside together and who are related by birth, marriage, or adoption.

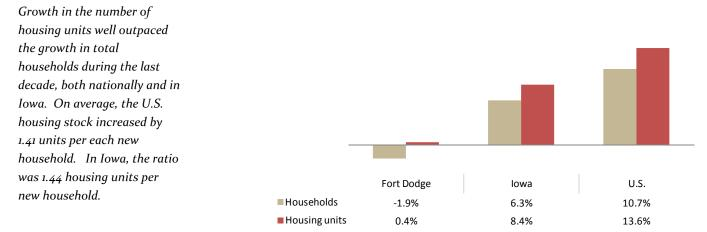
Average Household Size: 2010 and 2000

		3.5 —			
A century ago, an average of		3.0 —			
4.5 people lived in each household in the United	Persons	2.5 —		•	
States. The average U.S. household size has declined	per Household	2.0 —	•	•	
gradually through the decades, falling below 4		1.5 —			
persons between 1930-1940, and dropping below 3 persons between 1970-1980.		1.0	Fort Dodge	State of Iowa	United States
<i>between 1976 1960.</i>		• 2000	2.29	2.46	2.59
		◆ 2010	2.21	2.41	2.58

Housing Units by Occupancy and Tenure in 2010 and 2000

Fort Dodge:	2010	2000	Change	
Total housing units	11,215	11,168	47	Vacant housing units
Vacant	940	698	242	include units for sale or rent; units that were
Occupied	10,275	10,470	(195)	rented or sold but
Owner-occupied	6,728	6,951	(223)	unoccupied; units for
Renter-occupied	3,547	3,519	28	seasonal or recreational use, and other units that were vacant at the
State of Iowa	1,336,417	1,232,511	103,906	time of enumeration.
United States	131,704,730	115,904,641	15,800,089	

Percentage Change in Households and Housing Units 2000-2010



Vacancy and Ownership Rates 2010 and 2000

	Fort Dodge		State of Iowa		United State	
	2010	2000	2010	2000	2010	2000
Percentage of total units vacant	8.4%	6.3%	8.6%	6.8%	11.4%	9.0%
Homeowner vacancy rate	3.0%		2.0%		2.4%	
Rental vacancy rate	11.1%		8.5%		9.2%	
Owner-occupied % of all occupied units	65.5%	66.4%	72.1%	72.3%	65.1%	66.2%
% of population in owner-occupied units	62.3%	67.5%	72.8%	73.1%	65.2%	66.8%

Regional Economics & Community Analysis Program

- 175 Heady Hall Iowa State University Ames, Iowa 50011
- Phone: 515-294-7458
 Fax: 515-294-0592
 E-mail: recap@iastate.edu

For questions about this profile or other Census-related questions, please contact the author:

Liesl Eathington

leathing@iastate.edu

(515) 294-2954

... and justice for all

The U.S. Department of Agriculture (USDA) prohibits discrimination in all its programs and activities on the basis of race, color, national origin, age, disability, and where applicable, sex, marital status, familial status, parental status, religion, sexual orientation, genetic information, political beliefs, reprisal, or because all or part of an individual's income is derived from any public assistance program. (Not all prohibited bases apply to all programs.) Persons with disabilities who require alternative means for communication of program information (Braille, large print, audiotape, etc.) should contact USDA's TARGET Center at 202-720-2600 (voice and TDD). To file a complaint of discrimination, write to USDA, Director, Office of Civil Rights, 1400 Independence Avenue SW, Washington, DC 20250-9410, or call 800-795-3272 (voice) or 202-720-6382 (TDD). USDA is an equal opportunity provider and employer.

Issued in furtherance of Cooperative Extension work, Acts of May 8 and June 30, 1914, in cooperation with the U.S. Department of Agriculture. Gerald A. Miller, interim director, Cooperative Extension Service, Iowa State University of Science and Technology, Ames, Iowa.

Other Sources for Detailed Census Data

The decennial census has traditionally been a rich source for socio-economic data far more detailed than the basic demographic characteristics presented in this report. The detailed information was collected via a "long form" survey that was administered to a sampled subset of the total population. The long form sample provided the basis for detailed portraits of income, educational attainment, employment, housing, and many other characteristics of the population in our communities.

The 2010 Census was the first since 1940 not to include the detailed long form data sample. The U.S. Census Bureau has replaced the long form sample with a new, rolling sample of U.S. households that is administered on a continuous basis rather than once every 10 years. This new survey, called the American Community Survey (ACS), will now serve as the primary source of socio-economic data for our neighborhoods, cities, and counties.

ACS data for all census geographies down to the block group level are currently available for the period covering 2005-2009. The next release of small-area ACS data will describe the 5-year period from 2006-2010.

Iowa State University will continue to release new reports based on future data releases from the 2010 Census, the ACS, and other Census data programs. Data may also be obtained directly via the World Wide Web from the U.S. Census Bureau and the State Data Center of Iowa.

American FactFinder U.S. Census Bureau www.factfinder.census.gov

State Data Center of Iowa State Library of Iowa www.iowadatacenter.org